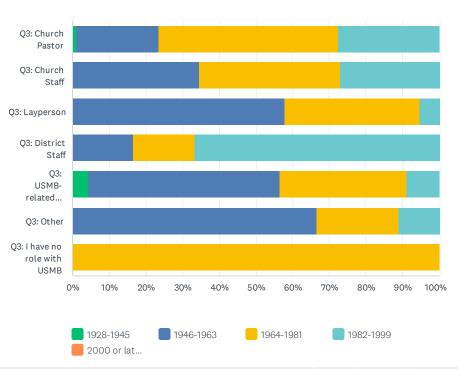
Q1 When were you born?

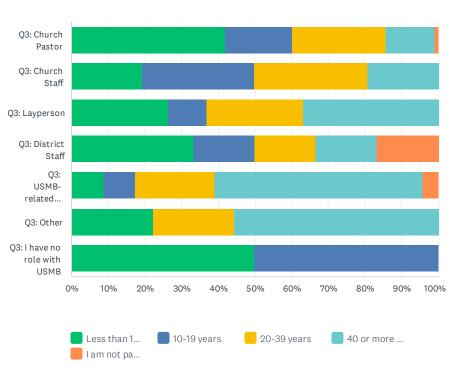
Answered: 183 Skipped: 0



	1928- 1945	1946- 1963	1964- 1981	1982- 1999	2000 OR LATER	TOTAL
Q3: Church Pastor	1.02% 1	22.45% 22	48.98% 48	27.55% 27	0.00%	53.55% 98
Q3: Church Staff	0.00%	34.62% 9	38.46% 10	26.92% 7	0.00%	14.21% 26
Q3: Layperson	0.00%	57.89% 11	36.84% 7	5.26% 1	0.00%	10.38% 19
Q3: District Staff	0.00%	16.67% 1	16.67% 1	66.67% 4	0.00%	3.28%
Q3: USMB-related Organization (such as USMB national staff, MB Foundation, Tabor College, Fresno Pacific University/Seminary)	4.35% 1	52.17% 12	34.78% 8	8.70% 2	0.00%	12.57% 23
Q3: Other	0.00%	66.67% 6	22.22%	11.11%	0.00%	4.92% 9
Q3: I have no role with USMB	0.00%	0.00%	100.00%	0.00%	0.00%	1.09%
Total Respondents	2	61	78	42	0	183

Q2 How long have you been part of a USMB church?

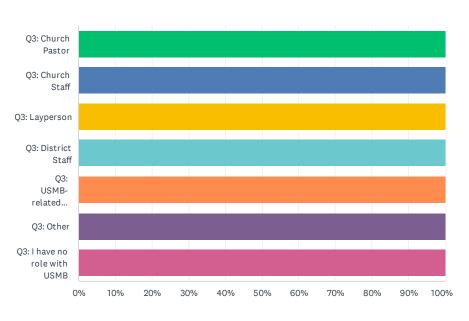




	LESS THAN 10 YEARS	10-19 YEARS	20-39 YEARS	40 OR MORE YEARS	I AM NOT PART OF A USMB CHURCH	TOTAL
Q3: Church Pastor	41.84% 41	18.37% 18	25.51% 25	13.27% 13	1.02% 1	53.55% 98
Q3: Church Staff	19.23% 5	30.77% 8	30.77% 8	19.23% 5	0.00%	14.21% 26
Q3: Layperson	26.32% 5	10.53%	26.32% 5	36.84% 7	0.00%	10.38% 19
Q3: District Staff	33.33%	16.67% 1	16.67% 1	16.67% 1	16.67% 1	3.28%
Q3: USMB-related Organization (such as USMB national staff, MB Foundation, Tabor College, Fresno Pacific University/Seminary)	8.70% 2	8.70% 2	21.74% 5	56.52% 13	4.35% 1	12.57% 23
Q3: Other	22.22%	0.00%	22.22%	55.56% 5	0.00%	4.92% 9
Q3: I have no role with USMB	50.00%	50.00%	0.00%	0.00%	0.00%	1.09%
Total Respondents	58	32	46	44	3	183

Q3 What is your primary role within USMB?

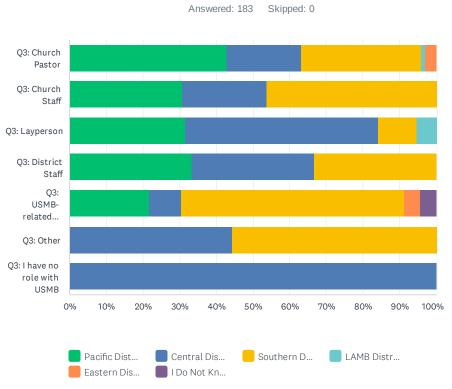




Church Pas	Church Staff	Layperson	District Staff
USMB-relat	Other	I have no ro	

	CHURCH PASTOR	CHURCH STAFF	LAYPERSON	DISTRICT STAFF	USMB-RELATED ORGANIZATION (SUCH AS USMB NATIONAL STAFF, MB FOUNDATION, TABOR COLLEGE, FRESNO PACIFIC UNIVERSITY/SEMINARY)	OTHER	I HAVE NO ROLE WITH USMB	TOTAL
Q3: Church Pastor	100.00% 98	0.00%	0.00%	0.00%	0.00%	0.00%	0.00%	53.55% 98
Q3: Church Staff	0.00%	100.00% 26	0.00%	0.00%	0.00%	0.00%	0.00%	14.21% 26
Q3: Layperson	0.00%	0.00%	100.00% 19	0.00%	0.00%	0.00%	0.00%	10.38% 19
Q3: District Staff	0.00%	0.00%	0.00%	100.00% 6	0.00%	0.00%	0.00%	3.28%
Q3: USMB-related Organization (such as USMB national staff, MB Foundation, Tabor College, Fresno Pacific University/Seminary)	0.00%	0.00%	0.00%	0.00%	100.00% 23	0.00%	0.00%	12.57%
Q3: Other	0.00%	0.00%	0.00%	0.00%	0.00%	100.00%	0.00%	4.92% 9
Q3: I have no role with USMB	0.00%	0.00%	0.00%	0.00%	0.00%	0.00%	100.00%	1.09%
Total Respondents	98	26	19	6	23	9	2	183

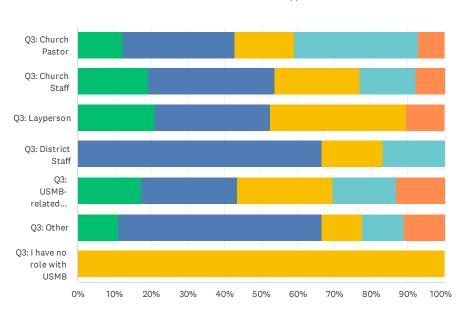
Q4 In which District of USMB do you live? A map of the districts can be referenced by clicking here.



	PACIFIC DISTRICT	CENTRAL DISTRICT	SOUTHERN DISTRICT	LAMB DISTRICT	EASTERN DISTRICT	I DO NOT KNOW	TOTAL
Q3: Church Pastor	42.86% 42	20.41% 20	32.65% 32	1.02% 1	3.06%	0.00%	53.55% 98
Q3: Church Staff	30.77%	23.08% 6	46.15% 12	0.00%	0.00%	0.00%	14.21% 26
Q3: Layperson	31.58% 6	52.63% 10	10.53%	5.26%	0.00%	0.00%	10.38% 19
Q3: District Staff	33.33%	33.33%	33.33%	0.00%	0.00%	0.00%	3.28%
Q3: USMB-related Organization (such as USMB national staff, MB Foundation, Tabor College, Fresno Pacific University/Seminary)	21.74% 5	8.70% 2	60.87% 14	0.00%	4.35% 1	4.35% 1	12.57% 23
Q3: Other	0.00%	44.44% 4	55.56% 5	0.00%	0.00%	0.00%	4.92% 9
Q3: I have no role with USMB	0.00%	100.00%	0.00%	0.00%	0.00%	0.00%	1.09%
Total Respondents	63	46	67	2	4	1	183

Q5 Why are you part of USMB?

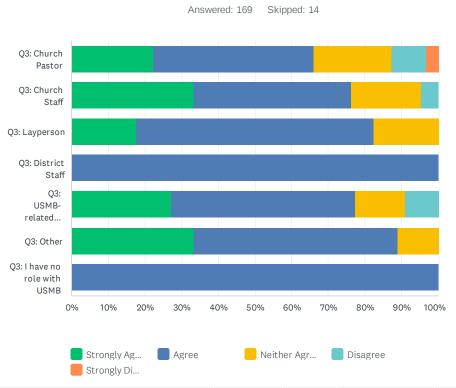
Answered: 183 Skipped: 0



I have a Me	I agree with	I connected	I was emplo
Something			

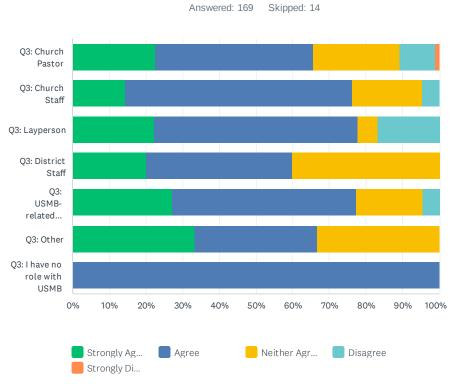
	I HAVE A MENNONITE BRETHREN HERITAGE	I AGREE WITH THE USMB CONFESSION OF FAITH	I CONNECTED WITH AN MB CHURCH THAT APPEALED TO ME	I WAS EMPLOYED BY AN MB CHURCH OR ORGANIZATION	SOMETHING ELSE	TOTAL
Q3: Church Pastor	12.24% 12	30.61% 30	16.33% 16	33.67% 33	7.14% 7	53.55% 98
Q3: Church Staff	19.23% 5	34.62% 9	23.08%	15.38% 4	7.69% 2	14.21% 26
Q3: Layperson	21.05% 4	31.58% 6	36.84% 7	0.00%	10.53%	10.38% 19
Q3: District Staff	0.00%	66.67% 4	16.67% 1	16.67% 1	0.00%	3.28%
Q3: USMB-related Organization (such as USMB national staff, MB Foundation, Tabor College, Fresno Pacific University/Seminary)	17.39% 4	26.09% 6	26.09% 6	17.39% 4	13.04%	12.57%
Q3: Other	11.11% 1	55.56% 5	11.11%	11.11%	11.11%	4.92% 9
Q3: I have no role with USMB	0.00%	0.00%	100.00%	0.00%	0.00%	1.09%
Total Respondents	26	60	39	43	15	183

Q6 The U.S. Conference of MB Churches has a clear mission, purpose, and vision which I am pleased to support.



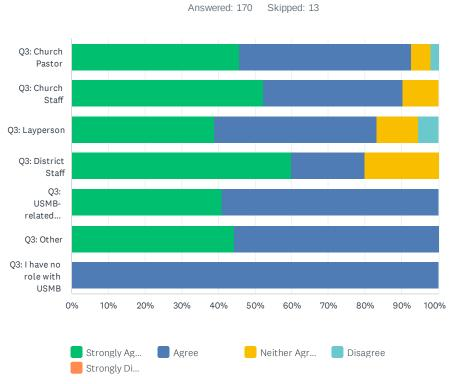
	STRONGLY AGREE	AGREE	NEITHER AGREE NOR DISAGREE	DISAGREE	STRONGLY DISAGREE	TOTAL
Q3: Church Pastor	22.34% 21	43.62% 41	21.28% 20	9.57% 9	3.19%	55.62% 94
Q3: Church Staff	33.33% 7	42.86% 9	19.05% 4	4.76% 1	0.00%	12.43% 21
Q3: Layperson	17.65% 3	64.71% 11	17.65% 3	0.00%	0.00%	10.06% 17
Q3: District Staff	0.00%	100.00% 5	0.00%	0.00%	0.00%	2.96% 5
Q3: USMB-related Organization (such as USMB national staff, MB Foundation, Tabor College, Fresno Pacific University/Seminary)	27.27% 6	50.00% 11	13.64%	9.09%	0.00%	13.02% 22
Q3: Other	33.33%	55.56% 5	11.11%	0.00%	0.00%	5.33% 9
Q3: I have no role with USMB	0.00%	100.00%	0.00%	0.00%	0.00%	0.59%
Total Respondents	40	83	31	12	3	169

Q7 The U.S. Conference of MB Churches serves its districts and churches in a manner that adds value to their district and/or church ministry.



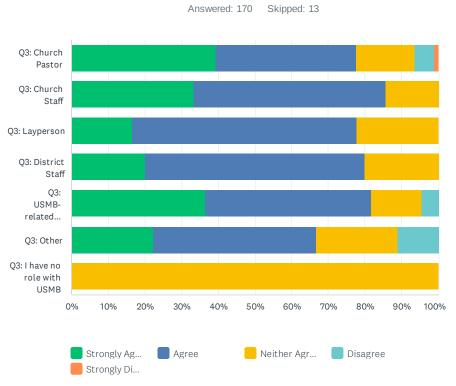
	STRONGLY AGREE	AGREE	NEITHER AGREE NOR DISAGREE	DISAGREE	STRONGLY DISAGREE	TOTAL
Q3: Church Pastor	22.58% 21	43.01% 40	23.66% 22	9.68% 9	1.08% 1	55.03% 93
Q3: Church Staff	14.29%	61.90% 13	19.05% 4	4.76% 1	0.00%	12.43% 21
Q3: Layperson	22.22% 4	55.56% 10	5.56% 1	16.67% 3	0.00%	10.65% 18
Q3: District Staff	20.00%	40.00%	40.00% 2	0.00%	0.00%	2.96%
Q3: USMB-related Organization (such as USMB national staff, MB Foundation, Tabor College, Fresno Pacific University/Seminary)	27.27% 6	50.00% 11	18.18% 4	4.55% 1	0.00%	13.02% 22
Q3: Other	33.33%	33.33%	33.33% 3	0.00%	0.00%	5.33% 9
Q3: I have no role with USMB	0.00%	100.00%	0.00%	0.00%	0.00%	0.59%
Total Respondents	38	80	36	14	1	169

Q8 The U.S. Conference of MB Churches' Confession of Faith is a clear and faithful document and represents well the commitment of my local church to sound doctrinal beliefs.



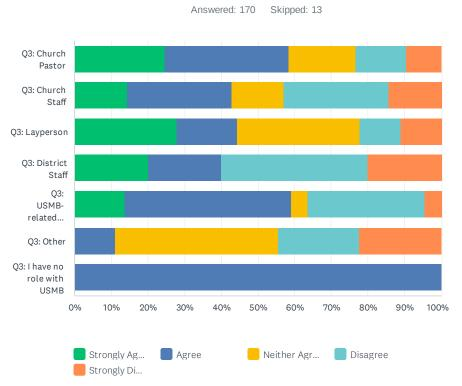
	STRONGLY AGREE	AGREE	NEITHER AGREE NOR DISAGREE	DISAGREE	STRONGLY DISAGREE	TOTAL
Q3: Church Pastor	45.74% 43	46.81% 44	5.32% 5	2.13%	0.00%	55.29% 94
Q3: Church Staff	52.38% 11	38.10% 8	9.52% 2	0.00%	0.00%	12.35% 21
Q3: Layperson	38.89% 7	44.44% 8	11.11%	5.56% 1	0.00%	10.59% 18
Q3: District Staff	60.00%	20.00%	20.00%	0.00%	0.00%	2.94% 5
Q3: USMB-related Organization (such as USMB national staff, MB Foundation, Tabor College, Fresno Pacific University/Seminary)	40.91% 9	59.09% 13	0.00%	0.00%	0.00%	12.94% 22
Q3: Other	44.44% 4	55.56% 5	0.00%	0.00%	0.00%	5.29% 9
Q3: I have no role with USMB	0.00%	100.00%	0.00%	0.00%	0.00%	0.59%
Total Respondents	77	80	10	3	0	170

Q9 The commitment of my church to the MB movement is strong and positive. We are pleased to be part of this conference with an Anabaptist heritage and would like to see this aspect of our identity strengthened.



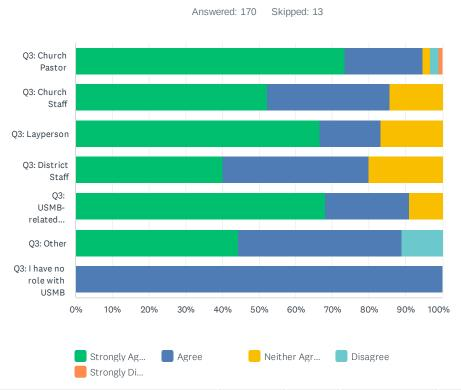
	STRONGLY AGREE	AGREE	NEITHER AGREE NOR DISAGREE	DISAGREE	STRONGLY DISAGREE	TOTAL
Q3: Church Pastor	39.36% 37	38.30% 36	15.96% 15	5.32% 5	1.06% 1	55.29% 94
Q3: Church Staff	33.33% 7	52.38% 11	14.29% 3	0.00%	0.00%	12.35% 21
Q3: Layperson	16.67% 3	61.11% 11	22.22% 4	0.00%	0.00%	10.59% 18
Q3: District Staff	20.00%	60.00%	20.00%	0.00%	0.00%	2.94% 5
Q3: USMB-related Organization (such as USMB national staff, MB Foundation, Tabor College, Fresno Pacific University/Seminary)	36.36% 8	45.45% 10	13.64%	4.55% 1	0.00%	12.94% 22
Q3: Other	22.22%	44.44% 4	22.22%	11.11%	0.00%	5.29% 9
Q3: I have no role with USMB	0.00%	0.00%	100.00%	0.00%	0.00%	0.59%
Total Respondents	58	75	29	7	1	170

Q10 A decreasing number of people in our churches have a Mennonite Brethren and/or Anabaptist background. This means USMB must redefine the core identity of our movement to reflect who we are becoming.



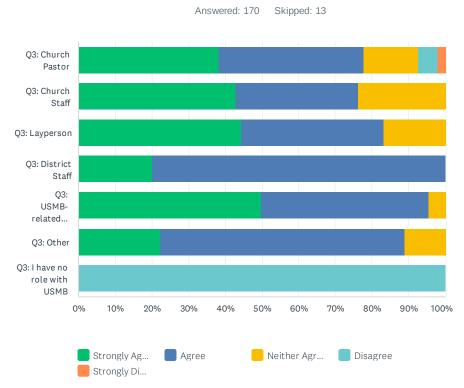
	STRONGLY AGREE	AGREE	NEITHER AGREE NOR DISAGREE	DISAGREE	STRONGLY DISAGREE	TOTAL
Q3: Church Pastor	24.47% 23	34.04% 32	18.09% 17	13.83% 13	9.57% 9	55.29% 94
Q3: Church Staff	14.29% 3	28.57% 6	14.29% 3	28.57% 6	14.29% 3	12.35% 21
Q3: Layperson	27.78% 5	16.67% 3	33.33% 6	11.11%	11.11%	10.59% 18
Q3: District Staff	20.00%	20.00%	0.00%	40.00%	20.00%	2.94%
Q3: USMB-related Organization (such as USMB national staff, MB Foundation, Tabor College, Fresno Pacific University/Seminary)	13.64%	45.45% 10	4.55% 1	31.82% 7	4.55% 1	12.94% 22
Q3: Other	0.00%	11.11%	44.44% 4	22.22%	22.22%	5.29% 9
Q3: I have no role with USMB	0.00%	100.00%	0.00%	0.00%	0.00%	0.59%
Total Respondents	35	54	31	32	18	170

Q11 It is essential that the U.S. Conference of MB churches have a clear position and values regarding the LGBTQ+ issue. We recognize this is an issue around which many denominational movements are fracturing. We need a faithful framework for addressing this issue.



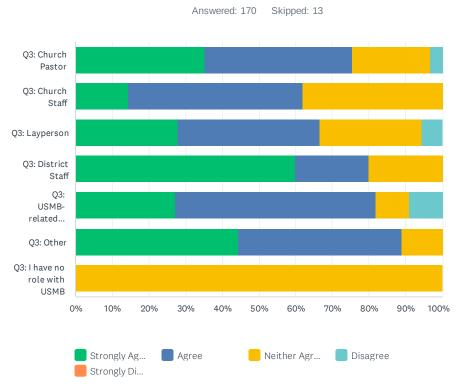
	STRONGLY AGREE	AGREE	NEITHER AGREE NOR DISAGREE	DISAGREE	STRONGLY DISAGREE	TOTAL
Q3: Church Pastor	73.40% 69	21.28% 20	2.13%	2.13%	1.06% 1	55.29% 94
Q3: Church Staff	52.38% 11	33.33% 7	14.29% 3	0.00%	0.00%	12.35% 21
Q3: Layperson	66.67% 12	16.67% 3	16.67% 3	0.00%	0.00%	10.59% 18
Q3: District Staff	40.00%	40.00%	20.00%	0.00%	0.00%	2.94% 5
Q3: USMB-related Organization (such as USMB national staff, MB Foundation, Tabor College, Fresno Pacific University/Seminary)	68.18% 15	22.73% 5	9.09% 2	0.00%	0.00%	12.94% 22
Q3: Other	44.44%	44.44% 4	0.00%	11.11%	0.00%	5.29% 9
Q3: I have no role with USMB	0.00%	100.00%	0.00%	0.00%	0.00%	0.59%
Total Respondents	113	42	11	3	1	170

Q12 The U.S. Conference of MB churches has an inadequate leadership pipeline to provide pastors and staff persons for our churches. We must determine an effective system for calling out, training, and deploying leaders, and any role for Fresno Pacific University and Tabor College as part of this pipeline.



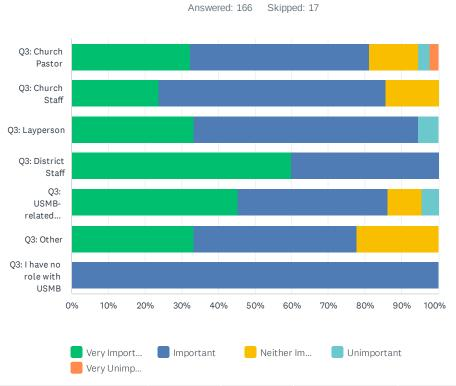
	STRONGLY AGREE	AGREE	NEITHER AGREE NOR DISAGREE	DISAGREE	STRONGLY DISAGREE	TOTAL
Q3: Church Pastor	38.30% 36	39.36% 37	14.89% 14	5.32% 5	2.13%	55.29% 94
Q3: Church Staff	42.86% 9	33.33% 7	23.81% 5	0.00%	0.00%	12.35% 21
Q3: Layperson	44.44% 8	38.89% 7	16.67% 3	0.00%	0.00%	10.59% 18
Q3: District Staff	20.00%	80.00% 4	0.00%	0.00%	0.00%	2.94% 5
Q3: USMB-related Organization (such as USMB national staff, MB Foundation, Tabor College, Fresno Pacific University/Seminary)	50.00%	45.45% 10	4.55% 1	0.00%	0.00%	12.94% 22
Q3: Other	22.22%	66.67% 6	11.11% 1	0.00%	0.00%	5.29% 9
Q3: I have no role with USMB	0.00%	0.00%	0.00%	100.00%	0.00%	0.59%
Total Respondents	67	71	24	6	2	170

Q13 Church planting among diverse people groups in the United States, Canada and throughout the world is an important priority for USMB. Yet we are not as effective as we could be in this area of ministry. We should develop a consistent and mobilizing strategy over the next five years.



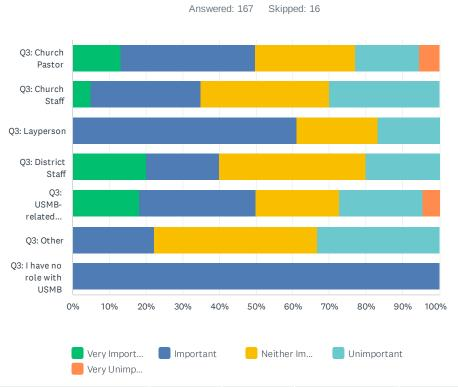
	STRONGLY AGREE	AGREE	NEITHER AGREE NOR DISAGREE	DISAGREE	STRONGLY DISAGREE	TOTAL
Q3: Church Pastor	35.11% 33	40.43% 38	21.28% 20	3.19% 3	0.00%	55.29% 94
Q3: Church Staff	14.29% 3	47.62% 10	38.10% 8	0.00%	0.00%	12.35% 21
Q3: Layperson	27.78% 5	38.89% 7	27.78% 5	5.56% 1	0.00%	10.59% 18
Q3: District Staff	60.00%	20.00%	20.00%	0.00%	0.00%	2.94%
Q3: USMB-related Organization (such as USMB national staff, MB Foundation, Tabor College, Fresno Pacific University/Seminary)	27.27% 6	54.55% 12	9.09%	9.09%	0.00%	12.94% 22
Q3: Other	44.44% 4	44.44% 4	11.11%	0.00%	0.00%	5.29% 9
Q3: I have no role with USMB	0.00%	0.00%	100.00%	0.00%	0.00%	0.59%
Total Respondents	54	72	38	6	0	170

Q14 A person with a solid MB background, knows and lives out our beliefs, loves our movement, and will seek to strengthen our churches.



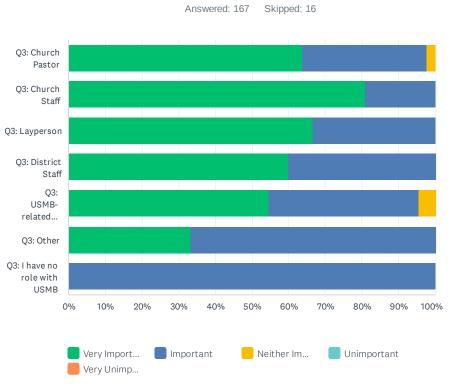
	VERY IMPORTANT	IMPORTANT	NEITHER IMPORTANT NOR UNIMPORTANT	UNIMPORTANT	VERY UNIMPORTANT	TOTAL
Q3: Church Pastor	32.22% 29	48.89% 44	13.33% 12	3.33%	2.22% 2	54.22% 90
Q3: Church Staff	23.81% 5	61.90% 13	14.29% 3	0.00%	0.00%	12.65% 21
Q3: Layperson	33.33% 6	61.11% 11	0.00%	5.56% 1	0.00%	10.84% 18
Q3: District Staff	60.00%	40.00%	0.00%	0.00%	0.00%	3.01%
Q3: USMB-related Organization (such as USMB national staff, MB Foundation, Tabor College, Fresno Pacific University/Seminary)	45.45% 10	40.91% 9	9.09%	4.55% 1	0.00%	13.25% 22
Q3: Other	33.33%	44.44% 4	22.22%	0.00%	0.00%	5.42% 9
Q3: I have no role with USMB	0.00%	100.00%	0.00%	0.00%	0.00%	0.60%
Total Respondents	56	84	19	5	2	166

Q15 A person committed to the larger Mennonite movement who will seek to connect us more deeply to the larger Christian tradition of which we are a part.



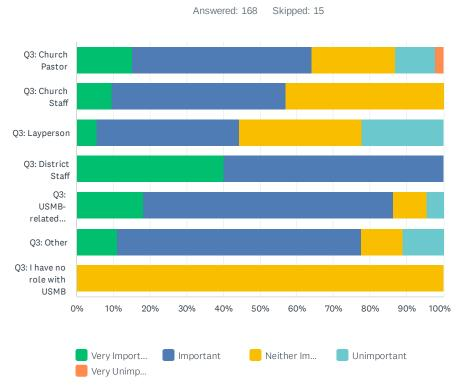
	VERY IMPORTANT	IMPORTANT	NEITHER IMPORTANT NOR UNIMPORTANT	UNIMPORTANT	VERY UNIMPORTANT	TOTAL
Q3: Church Pastor	13.04% 12	36.96% 34	27.17% 25	17.39% 16	5.43% 5	55.09% 92
Q3: Church Staff	5.00% 1	30.00%	35.00% 7	30.00% 6	0.00%	11.98% 20
Q3: Layperson	0.00%	61.11%	22.22% 4	16.67% 3	0.00%	10.78% 18
Q3: District Staff	20.00%	20.00%	40.00% 2	20.00%	0.00%	2.99%
Q3: USMB-related Organization (such as USMB national staff, MB Foundation, Tabor College, Fresno Pacific University/Seminary)	18.18% 4	31.82% 7	22.73% 5	22.73% 5	4.55% 1	13.17% 22
Q3: Other	0.00%	22.22%	44.44% 4	33.33%	0.00%	5.39%
Q3: I have no role with USMB	0.00%	100.00%	0.00%	0.00%	0.00%	0.60%
Total Respondents	18	62	47	34	6	167

Q16 Someone who loves the local church and will seek to strengthen the ability of the USMB to add value to the ministry of churches.



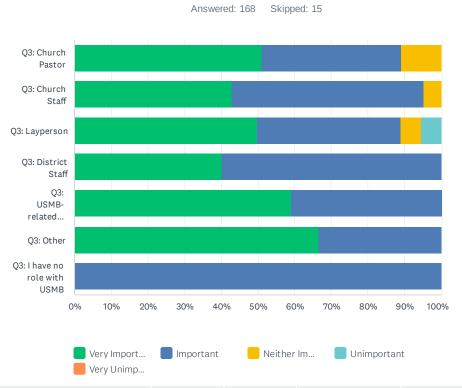
	VERY IMPORTANT	IMPORTANT	NEITHER IMPORTANT NOR UNIMPORTANT	UNIMPORTANT	VERY UNIMPORTANT	TOTAL
Q3: Church Pastor	63.74% 58	34.07% 31	2.20% 2	0.00%	0.00%	54.49% 91
Q3: Church Staff	80.95% 17	19.05% 4	0.00%	0.00%	0.00%	12.57% 21
Q3: Layperson	66.67% 12	33.33% 6	0.00%	0.00%	0.00%	10.78% 18
Q3: District Staff	60.00%	40.00%	0.00%	0.00%	0.00%	2.99% 5
Q3: USMB-related Organization (such as USMB national staff, MB Foundation, Tabor College, Fresno Pacific University/Seminary)	54.55% 12	40.91% 9	4.55% 1	0.00%	0.00%	13.17% 22
Q3: Other	33.33%	66.67% 6	0.00%	0.00%	0.00%	5.39% 9
Q3: I have no role with USMB	0.00%	100.00%	0.00%	0.00%	0.00%	0.60%
Total Respondents	105	59	3	0	0	167

Q17 A denominationalist who believes in the value of denominational structures and differing roles and will work in collaboration with district leaders to strengthen the work of and add value to the ministry of the five USMB districts.



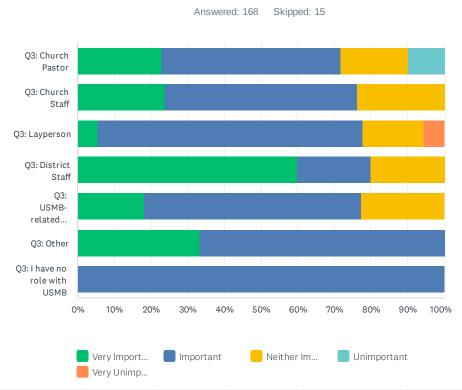
	VERY IMPORTANT	IMPORTANT	NEITHER IMPORTANT NOR UNIMPORTANT	UNIMPORTANT	VERY UNIMPORTANT	TOTAL
Q3: Church Pastor	15.22% 14	48.91% 45	22.83% 21	10.87% 10	2.17% 2	54.76% 92
Q3: Church Staff	9.52% 2	47.62% 10	42.86% 9	0.00%	0.00%	12.50% 21
Q3: Layperson	5.56% 1	38.89% 7	33.33% 6	22.22% 4	0.00%	10.71% 18
Q3: District Staff	40.00% 2	60.00%	0.00%	0.00%	0.00%	2.98%
Q3: USMB-related Organization (such as USMB national staff, MB Foundation, Tabor College, Fresno Pacific University/Seminary)	18.18% 4	68.18% 15	9.09%	4.55% 1	0.00%	13.10% 22
Q3: Other	11.11% 1	66.67% 6	11.11%	11.11%	0.00%	5.36% 9
Q3: I have no role with USMB	0.00%	0.00%	100.00%	0.00%	0.00%	0.60%
Total Respondents	24	86	40	16	2	168

Q18 A visionary leader who will cast a clear vision for the future of USMB in ways that are appealing and increase the unity of efforts throughout the USMB.



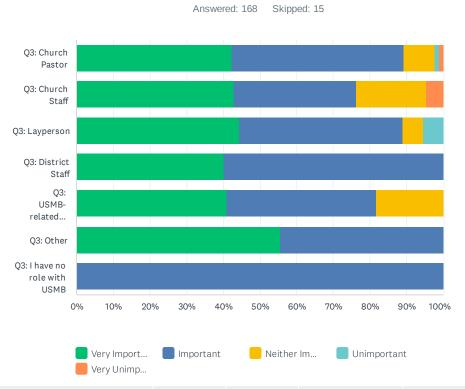
	VERY IMPORTANT	IMPORTANT	NEITHER IMPORTANT NOR UNIMPORTANT	UNIMPORTANT	VERY UNIMPORTANT	TOTAL
Q3: Church Pastor	51.09% 47	38.04% 35	10.87% 10	0.00%	0.00%	54.76% 92
Q3: Church Staff	42.86% 9	52.38% 11	4.76% 1	0.00%	0.00%	12.50% 21
Q3: Layperson	50.00% 9	38.89% 7	5.56% 1	5.56% 1	0.00%	10.71% 18
Q3: District Staff	40.00% 2	60.00%	0.00%	0.00%	0.00%	2.98% 5
Q3: USMB-related Organization (such as USMB national staff, MB Foundation, Tabor College, Fresno Pacific University/Seminary)	59.09% 13	40.91% 9	0.00%	0.00%	0.00%	13.10% 22
Q3: Other	66.67% 6	33.33%	0.00%	0.00%	0.00%	5.36% 9
Q3: I have no role with USMB	0.00%	100.00%	0.00%	0.00%	0.00%	0.60%
Total Respondents	86	69	12	1	0	168

Q19 A missiologist who sees the diverse future of the USMB movement as we continue to diversify in the demographics – race, ethnicity, language, socioeconomics, etc. – among our churches and who understands that church planting among diverse populations is a crucial part of our gospel mission as a conference.



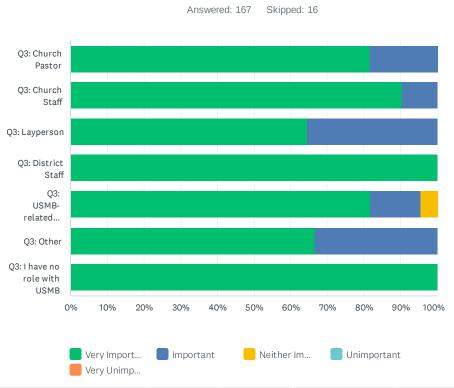
	VERY IMPORTANT	IMPORTANT	NEITHER IMPORTANT NOR UNIMPORTANT	UNIMPORTANT	VERY UNIMPORTANT	TOTAL
Q3: Church Pastor	22.83% 21	48.91% 45	18.48% 17	9.78% 9	0.00%	54.76% 92
Q3: Church Staff	23.81% 5	52.38% 11	23.81% 5	0.00%	0.00%	12.50% 21
Q3: Layperson	5.56% 1	72.22% 13	16.67% 3	0.00%	5.56% 1	10.71% 18
Q3: District Staff	60.00%	20.00%	20.00%	0.00%	0.00%	2.98%
Q3: USMB-related Organization (such as USMB national staff, MB Foundation, Tabor College, Fresno Pacific University/Seminary)	18.18% 4	59.09% 13	22.73% 5	0.00%	0.00%	13.10% 22
Q3: Other	33.33%	66.67% 6	0.00%	0.00%	0.00%	5.36% 9
Q3: I have no role with USMB	0.00%	100.00%	0.00%	0.00%	0.00%	0.60%
Total Respondents	37	90	31	9	1	168

Q20 A strong leader who is not afraid to express proactive leadership, wade into controversial issues, and seek solutions to challenges within the USMB conference.



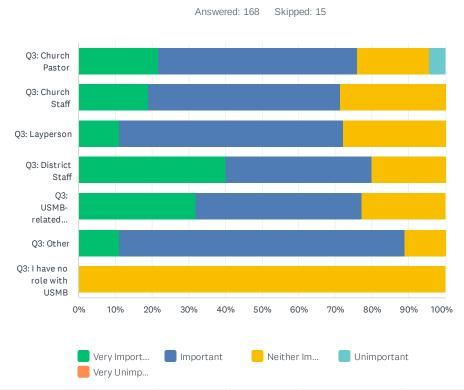
	VERY IMPORTANT	IMPORTANT	NEITHER IMPORTANT NOR UNIMPORTANT	UNIMPORTANT	VERY UNIMPORTANT	TOTAL
Q3: Church Pastor	42.39% 39	46.74% 43	8.70% 8	1.09% 1	1.09%	54.76% 92
Q3: Church Staff	42.86% 9	33.33% 7	19.05% 4	0.00%	4.76% 1	12.50% 21
Q3: Layperson	44.44% 8	44.44% 8	5.56% 1	5.56% 1	0.00%	10.71% 18
Q3: District Staff	40.00%	60.00%	0.00%	0.00%	0.00%	2.98%
Q3: USMB-related Organization (such as USMB national staff, MB Foundation, Tabor College, Fresno Pacific University/Seminary)	40.91% 9	40.91% 9	18.18% 4	0.00%	0.00%	13.10%
Q3: Other	55.56% 5	44.44% 4	0.00%	0.00%	0.00%	5.36%
Q3: I have no role with USMB	0.00%	100.00%	0.00%	0.00%	0.00%	0.60%
Total Respondents	72	75	17	2	2	168

Q21 A person with deep spiritual character who is continually maturing as a disciple and will be respected as a spiritual leader of the USMB movement.



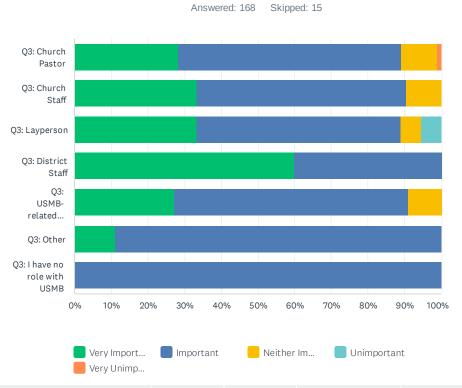
	VERY IMPORTANT	IMPORTANT	NEITHER IMPORTANT NOR UNIMPORTANT	UNIMPORTANT	VERY UNIMPORTANT	TOTAL
Q3: Church Pastor	81.52% 75	18.48% 17	0.00%	0.00%	0.00%	55.09% 92
Q3: Church Staff	90.48% 19	9.52% 2	0.00%	0.00%	0.00%	12.57% 21
Q3: Layperson	64.71% 11	35.29% 6	0.00%	0.00%	0.00%	10.18% 17
Q3: District Staff	100.00% 5	0.00%	0.00%	0.00%	0.00%	2.99%
Q3: USMB-related Organization (such as USMB national staff, MB Foundation, Tabor College, Fresno Pacific University/Seminary)	81.82% 18	13.64%	4.55% 1	0.00%	0.00%	13.17% 22
Q3: Other	66.67% 6	33.33%	0.00%	0.00%	0.00%	5.39% 9
Q3: I have no role with USMB	100.00%	0.00%	0.00%	0.00%	0.00%	0.60%
Total Respondents	135	31	1	0	0	167

Q22 A futurist and simultaneously a realist and mediator who understands we are now in a post-denominational era that is significantly impacting smaller denominations like USMB. Therefore, we need to clarify the USMB identity and move forward knowing that this can present challenges on many levels.



	VERY IMPORTANT	IMPORTANT	NEITHER IMPORTANT NOR UNIMPORTANT	UNIMPORTANT	VERY UNIMPORTANT	TOTAL
Q3: Church Pastor	21.74% 20	54.35% 50	19.57% 18	4.35% 4	0.00%	54.76% 92
Q3: Church Staff	19.05% 4	52.38% 11	28.57% 6	0.00%	0.00%	12.50% 21
Q3: Layperson	11.11%	61.11%	27.78% 5	0.00%	0.00%	10.71% 18
Q3: District Staff	40.00%	40.00%	20.00%	0.00%	0.00%	2.98%
Q3: USMB-related Organization (such as USMB national staff, MB Foundation, Tabor College, Fresno Pacific University/Seminary)	31.82% 7	45.45% 10	22.73% 5	0.00%	0.00%	13.10% 22
Q3: Other	11.11% 1	77.78% 7	11.11%	0.00%	0.00%	5.36% 9
Q3: I have no role with USMB	0.00%	0.00%	100.00% 1	0.00%	0.00%	0.60%
Total Respondents	36	91	37	4	0	168

Q23 A teambuilder who will recruit and coach a national staff team who work to add value to districts and churches and to increase the effectiveness of the national USMB.



	VERY IMPORTANT	IMPORTANT	NEITHER IMPORTANT NOR UNIMPORTANT	UNIMPORTANT	VERY UNIMPORTANT	TOTAL
Q3: Church Pastor	28.26% 26	60.87% 56	9.78% 9	0.00%	1.09%	54.76% 92
Q3: Church Staff	33.33% 7	57.14% 12	9.52% 2	0.00%	0.00%	12.50% 21
Q3: Layperson	33.33% 6	55.56% 10	5.56% 1	5.56% 1	0.00%	10.71% 18
Q3: District Staff	60.00%	40.00%	0.00%	0.00%	0.00%	2.98%
Q3: USMB-related Organization (such as USMB national staff, MB Foundation, Tabor College, Fresno Pacific University/Seminary)	27.27% 6	63.64% 14	9.09%	0.00%	0.00%	13.10%
Q3: Other	11.11% 1	88.89% 8	0.00%	0.00%	0.00%	5.36%
Q3: I have no role with USMB	0.00%	100.00%	0.00%	0.00%	0.00%	0.60%
Total Respondents	49	103	14	1	1	168